Term Sheet

To prospectus dated December 1, 2005, prospectus supplement dated October 12, 2006 and product supplement no. 39-VIII dated December 14, 2007

Term Sheet No. 7 to Product Supplement No. 39-VIII Registration Statement No. 333-130051 Dated January 29, 2008; Rule 433

JPMorganChase 🟮



JPMorgan Chase & Co.

\$

Buffered Return Enhanced Notes Linked to a Weighted Basket Consisting of the MSCI EAFE $^{\mathbb{R}}$ Index and the S&P 500 $^{\mathbb{R}}$ Index due February 18, 2009

General

- The notes are designed for investors who seek a return of at least three* times the appreciation of a weighted diversified basket of domestic
 and international indices, up to a maximum total return on the notes of 16.60%* at maturity. Investors should be willing to forgo interest and
 dividend payments and, if the Basket declines by more than 10%, be willing to lose some or all of their principal.
- Senior unsecured obligations of JPMorgan Chase & Co. maturing February 18, 2009[†].
- Minimum denominations of \$1,000 and integral multiples thereof.
- The notes are expected to price on or about February 4, 2008 and are expected to settle on or about February 7, 2008.

Key Terms

Basket: The notes are linked to a weighted basket consisting of the MSCI EAFE® Index ("MXEA") and the S&P 500®

Index ("SPX") (each a "Basket Index," and together, the "Basket Indices").

Component Weightings: The MSCI EAFE Weighting is 65% and the S&P 500 Weighting is 35% (each a "Component Weighting," and

collectively, the "Component Weightings").

Upside Leverage Factor: At least 3*.

Payment at Maturity:

If the Ending Basket Level is greater than the Starting Basket Level, you will receive a cash payment that provides you with a return per \$1,000 principal amount note equal to the Basket Return multiplied by 3*, subject to the Maximum Total Return on the notes of 16.60%*. For example, if the Basket Return is equal to or more than 5.534%, you will receive the Maximum Total Return on the notes of 16.60%*, which entitles you

to the maximum payment at maturity of \$1,166 for every \$1,000 principal amount note that you hold. Accordingly, if the Basket Return is positive, your payment per \$1,000 principal amount note will be

calculated as follows, subject to the Maximum Total Return:

\$1,000 + [\$1,000 x (Basket Return x 3*)]

* The actual Upside Leverage Factor and Maximum Total Return will be set on the pricing date and will not be less than 3 and 16.60%, respectively.

Your principal is protected against up to a 10% decline in the Basket. If the Ending Basket Level declines from the Starting Basket Level by up to 10%, you will receive the principal amount of your notes at maturity.

If the Ending Basket Level declines from the Starting Basket Level by more than 10%, you will lose 1.1111% of the principal amount of your notes for every 1% that the Basket declines beyond 10%. Under these circumstances, your final payment per \$1,000 principal amount note will be calculated as follows:

\$1,000 + [\$1,000 x (Basket Return + 10%) x 1.1111]

You will lose some or all of your principal at maturity if the Ending Basket Level declines from the Starting Basket Level by more than 10%.

Buffer Amount: 10%.

Downside Leverage Factor: 1.1111

Basket Return: <u>Ending Basket Level – Starting Basket Level</u>

Starting Basket Level

Starting Basket Level: Set equal to 100 on the pricing date, based on the arithmetic average of the closing levels of the respective

Basket Index on each of the Initial Averaging Dates.

Ending Basket Level: The arithmetic average of the Basket Closing Levels on each of the Ending Averaging Dates.

Basket Closing Level: The Basket Closing Level on any trading day will be calculated as follows:

 $100 \times [1 + (MSCI \; EAFE \; Return * MSCI \; EAFE \; Weighting) + (S\&P \; 500 \; Return * S\&P \; 500 \; Weighting)]$

Each of the MSCI EAFE Return and the S&P 500 Return reflects the performance of the respective Basket Index, expressed as a percentage, from the *arithmetic average of the closing levels of the respective Basket Index on each of the Initial Averaging Dates* to the closing level of the respective Basket Index on such trading day. For additional information, see "Description of Notes — Payment at Maturity" in the

accompanying product supplement no. 39-VIII.

Initial Averaging Dates[†]: January 29, 2008, January 30, 2008, January 31, 2008, February 1, 2008 and February 4, 2008

Ending Averaging Dates[†]: February 6, 2009, February 9, 2009, February 10, 2009, February 11, 2009 and February 12, 2009

Maturity Date: February 18, 2009[†]

CUSIP: 48123MRX2

[†] Subject to postponement in the event of a market disruption event and as described under "Description of Notes — Payment at Maturity" in the accompanying product supplement no. 39-VIII.

Investing in the Buffered Return Enhanced Notes involves a number of risks. See "Risk Factors" beginning on page PS-13 of the accompanying product supplement no. 39-VIII and "Selected Risk Considerations" beginning on page TS-2 of this term sheet.

JPMorgan Chase & Co. has filed a registration statement (including a prospectus) with the Securities and Exchange Commission, or SEC, for the offering to which this term sheet relates. Before you invest, you should read the prospectus in that registration statement and the other documents relating to this offering that JPMorgan Chase & Co. has filed with the SEC for more complete information about JPMorgan Chase & Co. and this offering. You may get these documents without cost by visiting EDGAR on the SEC website at www.sec.gov. Alternatively, JPMorgan Chase & Co., any agent or any dealer participating in this offering will arrange to send you the prospectus, each prospectus supplement, product supplement no. 39-VIII and this term sheet if you so request by calling toll-free 866-535-9248.

You may revoke your offer to purchase the notes at any time prior to the time at which we accept such offer by notifying the applicable agent. We reserve the right to change the terms of, or reject any offer to purchase the notes prior to their issuance. In the event of any changes to the terms of the notes, we will notify you and you will be asked to accept such changes in connection with your purchase. You may also choose to reject such changes in which case we may reject your offer to purchase.

Neither the Securities and Exchange Commission nor any state securities commission has approved or disapproved of the notes or passed upon the accuracy or the adequacy of this term sheet or the accompanying prospectus supplements and prospectus. Any representation to the contrary is a criminal offense.

	Price to Public	Fees and Commissions (1)	Proceeds to Us
Per note	\$	\$	\$
Total	\$	\$	\$

(1) If the notes priced today, J.P. Morgan Securities Inc., which we refer to as JPMSI, acting as agent for JPMorgan Chase & Co., would receive a commission of approximately \$4.80 per \$1,000 principal amount note. The actual commission received by JPMSI may be more or less than \$4.80 and will depend on market conditions on the pricing date. In no event will the commission received by JPMSI exceed \$7.50 per \$1,000 principal amount note. See "Underwriting" beginning on page PS-122 of the accompanying product supplement no. 39-VIII.

The notes are not bank deposits and are not insured by the Federal Deposit Insurance Corporation or any other governmental agency, nor are they obligations of, or guaranteed by, a bank.

JPMorgan

January 29, 2008

ADDITIONAL TERMS SPECIFIC TO THE NOTES

You should read this term sheet together with the prospectus dated December 1, 2005, as supplemented by the prospectus supplement dated October 12, 2006 relating to our Series E medium-term notes of which these notes are a part, and the more detailed information contained in product supplement no. 39-VIII dated December 14, 2007. This term sheet, together with the documents listed below, contains the terms of the notes and supersedes all other prior or contemporaneous oral statements as well as any other written materials including preliminary or indicative pricing terms, correspondence, trade ideas, structures for implementation, sample structures, fact sheets, brochures or other educational materials of ours. You should carefully consider, among other things, the matters set forth in "Risk Factors" in the accompanying product supplement no. 39-VIII, as the notes involve risks not associated with conventional debt securities. We urge you to consult your investment, legal, tax, accounting and other advisers before you invest in the notes.

You may access these documents on the SEC website at <u>www.sec.gov</u> as follows (or if such address has changed, by reviewing our filings for the relevant date on the SEC website):

- Product supplement no. 39-VIII dated December 14, 2007: http://www.sec.gov/Archives/edgar/data/19617/000089109207005404/e29549 424b2.pdf
- Prospectus supplement dated October 12, 2006: http://www.sec.gov/Archives/edgar/data/19617/000089109206003117/e25276 424b2.pdf
- Prospectus dated December 1, 2005: http://www.sec.gov/Archives/edgar/data/19617/000089109205002389/e22923_base.txt

Our Central Index Key, or CIK, on the SEC website is 19617. As used in this term sheet, the "Company," "we," "us" or "our" refers to JPMorgan Chase & Co.

Selected Purchase Considerations

APPRECIATION POTENTIAL — The notes provide the opportunity to enhance equity returns by multiplying a positive Basket Return by an
Upside Leverage Factor of at least 3, up to the Maximum Total Return on the notes of 16.60%, or \$1,166 for every \$1,000 principal amount
note. The actual Upside Leverage Factor and Maximum Total Return will be set on the pricing date and will not be less than 3 and 16.60%,

respectively. Because the notes are our senior unsecured obligations, payment of any amount at maturity is subject to our ability to pay our obligations as they become due.

- LIMITED PROTECTION AGAINST LOSS Payment at maturity of the principal amount of the notes is protected against a decline in the Ending Basket Level, as compared to the Starting Basket Level, of up to 10%. If the Ending Basket Level declines by more than 10%, for every 1% decline of the Basket beyond 10%, you will lose an amount equal to 1.1111% of the principal amount of your notes.
- DIVERSIFICATION AMONG THE BASKET INDICES Because the MSCI EAFE® Index makes up 65% of the Basket, we expect that generally the market value of your notes and your payment at maturity will depend significantly on the performance of the MSCI EAFE® Index
 - The return on the notes is linked to a basket consisting of the MSCI EAFE[®] Index and the S&P 500[®] Index. The MSCI EAFE[®] Index is designed to measure developed market equity performance in Europe, Asia, Australia and the Far East, but excluding the United States and Canada. The S&P 500[®] Index consists of 500 component stocks selected to provide a performance benchmark for the U.S. equity markets. For additional information about each Basket Index, see "The MSCI EAFE[®] Index" and "The S&P 500[®] Index" in the accompanying product supplement no. 39-VIII.
- CAPITAL GAINS TAX TREATMENT You should review carefully the section entitled "Certain U.S. Federal Income Tax Consequences" in the accompanying product supplement no. 39-VIII. Subject to the limitations described therein, and based on certain factual representations received from us, in the opinion of our special tax counsel, Davis Polk & Wardwell, it is reasonable to treat your purchase and ownership of the notes as an "open transaction" for U.S. federal income tax purposes. Assuming this characterization is respected, your gain or loss on the notes should be treated as long-term capital gain or loss if you hold the notes for more than a year, whether or not you are an initial purchaser of notes at the issue price. However, the Internal Revenue Service (the "IRS") or a court may not respect this characterization or treatment of the notes, in which case the timing and character of any income or loss on the notes could be significantly and adversely affected. In addition, on December 7, 2007, Treasury and the IRS released a notice requesting comments on the U.S. federal income tax treatment of "prepaid forward contracts" and similar instruments, such as the notes. The notice focuses in particular on whether to require holders of these instruments to accrue income over the term of their investment. It also asks for comments on a number of related topics, including the character of income or loss with respect to these instruments; the relevance of factors such as the nature of the underlying property to which the instruments are linked; the degree, if any, to which income (including any mandated accruals) realized by Non-U.S. Holders should be subject to withholding tax; and whether these instruments are or should be subject to the "constructive ownership" regime, which very generally can operate to recharacterize certain long-term capital gain as ordinary income that is subject to an interest charge. While the notice requests comments on appropriate transition rules and effective dates, any Treasury regulations or other guidance promulgated after consideration of these issues could materially and adversely affect the tax consequences of an investment in the notes, possibly with retroactive effect. Both U.S. and Non-U.S. Holders should consult their tax advisers regarding the U.S. federal income tax consequences of an investment in the notes, including possible alternative treatments and the issues presented by this notice.

JPMorgan Structured Investments —

TS-1

Buffered Return Enhanced Notes Linked to a Weighted Basket Consisting of the MSCI EAFE[®] Index and the S&P 500[®] Index

Selected Risk Considerations

An investment in the notes involves significant risks. Investing in the notes is not equivalent to investing directly in the Basket Indices or any of the stocks composing the MSCI EAFE[®] Index or the S&P 500[®] Index. These risks are explained in more detail in the "Risk Factors" section of the accompanying product supplement no. 39-VIII dated December 14, 2007.

- YOUR INVESTMENT IN THE NOTES MAY RESULT IN A LOSS The notes do not guarantee any return of principal. The return on the notes at maturity is linked to the performance of the Basket and will depend on whether, and the extent to which, the Basket Return is positive or negative. Your investment will be exposed on a leveraged basis to any decline in the Ending Basket Level beyond the 10% buffer as compared to the Starting Basket Level.
- YOUR MAXIMUM GAIN ON THE NOTES IS LIMITED TO THE MAXIMUM TOTAL RETURN If the Ending Basket Level is greater than the Starting Basket Level, for each \$1,000 principal amount note, you will receive at maturity \$1,000 plus an additional amount that will not exceed a predetermined percentage of the principal amount, regardless of the appreciation in the Basket, which may be significant. We refer to this percentage as the Maximum Total Return, which will be set on the pricing date and will not be less than 16.60%.
- CERTAIN BUILT-IN COSTS ARE LIKELY TO ADVERSELY AFFECT THE VALUE OF THE NOTES PRIOR TO MATURITY While the payment at maturity described in this term sheet is based on the full principal amount of your notes, the original issue price of the notes includes the agent's commission and the cost of hedging our obligations under the notes through one or more of our affiliates. As a result, and as a general matter, the price, if any, at which JPMSI will be willing to purchase notes from you in secondary market transactions, if at all, will likely be lower than the original issue price and any sale prior to the maturity date could result in a substantial loss to you. This secondary market price will also be affected by a number of factors aside from the agent's commission and hedging costs, including those set forth under "Many Economic and Market Factors Will Impact the Value of the Notes" below.

 The notes are not designed to be short-term trading instruments. Accordingly, you should be able and willing to hold your notes to maturity.
- NO INTEREST OR DIVIDEND PAYMENTS OR VOTING RIGHTS As a holder of the notes, you will not receive interest payments, and you will not have voting rights or rights to receive cash dividends or other distributions or other rights that holders of securities composing any of the Basket Indices would have.
- ONE OF THE BASKET INDICES, AND THUS THE NOTES THEMSELVES, ARE SUBJECT TO CURRENCY EXCHANGE RISK Because the prices of the component stocks of the country indices that compose the MSCI EAFE® Index are converted into U.S. dollars for purposes of calculating the value of the component country indices and the MSCI EAFE® Index, your notes will be exposed to currency exchange rate risk with respect to each of the currencies in which the component stocks of the MSCI EAFE® Index trade. Your net exposure will depend on the extent to which such currencies strengthen or weaken against the U.S. dollar and the relative weight of the component stocks in the MSCI EAFE® Index denominated in each such currency. If, taking into account such weighting, the U.S. dollar strengthens against such currencies, the value of the MSCI EAFE® Index will be adversely affected and the payment at maturity of the notes may be reduced.
- LACK OF LIQUIDITY The notes will not be listed on any securities exchange. JPMSI intends to offer to purchase the notes in the secondary market but is not required to do so. Even if there is a secondary market, it may not provide enough liquidity to allow you to trade or sell the notes easily. Because other dealers are not likely to make a secondary market for the notes, the price at which you may be able to trade your notes is likely to depend on the price, if any, at which JPMSI is willing to buy the notes.
- POTENTIAL CONFLICTS We and our affiliates play a variety of roles in connection with the issuance of the notes, including acting as calculation agent and hedging our obligations under the notes. In performing these duties, the economic interests of the calculation agent

and other affiliates of ours are potentially adverse to your interests as an investor in the notes. In addition, we are currently one of the companies that make up the S&P 500[®] Index. We will not have any obligation to consider your interest as a holder of the notes in taking any appropriate action that might affect the value of the S&P 500[®] Index or the notes.

- MANY ECONOMIC AND MARKET FACTORS WILL IMPACT THE VALUE OF THE NOTES In addition to the level of the Basket on any day, the value of the notes will be affected by a number of economic and market factors that may either offset or magnify each other, including:
 - · the expected volatility of the Basket Indices;
 - the time to maturity of the notes;
 - the dividend rate on the common stocks underlying the Basket Indices;
 - interest and yield rates in the market generally as well as in each of the markets of the securities composing the MSCI EAFE[®] Index and the S&P 500[®] Index:
 - a variety of economic, financial, political, regulatory or judicial events;
 - the exchange rate and the volatility of the exchange rate between the U.S. dollar and each of the currencies in which the stocks composing the MSCI EAFE[®] Index are denominated; and
 - our creditworthiness, including actual or anticipated downgrades in our credit ratings.

JPMorgan Structured Investments —

TS-2

Buffered Return Enhanced Notes Linked to a Weighted Basket Consisting of the MSCI EAFE® Index and the S&P 500® Index

What Is the Total Return on the Notes at Maturity Assuming a Range of Performance for the Basket?

The following table illustrates the hypothetical total return at maturity on the notes. The "total return" as used in this term sheet is the number, expressed as a percentage, that results from comparing the payment at maturity per \$1,000 principal amount note to \$1,000. The hypothetical total returns set forth below assume an Upside Leverage Factor of 3 and a Maximum Total Return of 16.60%. The hypothetical total returns set forth below are for illustrative purposes only and may not be the actual total returns applicable to a purchaser of the notes. The numbers appearing in the following table and examples have been rounded for ease of analysis.

Ending Basket Level	Basket Return	Total Return
180.000	80.000%	16.60%
165.000	65.000%	16.60%
150.000	50.000%	16.60%
140.000	40.000%	16.60%
125.000	25.000%	16.60%
120.000	20.000%	16.60%
110.000	10.000%	16.60%
105.534	5.534%	16.60%
105.000	5.000%	15.00%
102.500	2.500%	7.50%
101.000	1.000%	3.00%
100.000	0.000%	0.00%
95.000	-5.000%	0.00%
90.000	-10.000%	0.00%
85.000	-15.000%	-5.56%
80.000	-20.000%	-11.11%
70.000	-30.000%	-22.22%
60.000	-40.000%	-33.33%
50.000	-50.000%	-44.44%
40.000	-60.000%	-55.56%
30.000	-70.000%	-66.67%
20.000	-80.000%	-77.78%
10.000	-90.000%	-88.89%
0.000	-100.000%	-100.00%

Hypothetical Examples of Amounts Payable at Maturity

The following examples illustrate how the total returns set forth in the table above are calculated.

Example 1: The level of the Basket increases from a Starting Basket Level of 100 to an Ending Basket Level of 105.

Because the Ending Basket Level of 105 is greater than the Starting Basket Level of 100 and the Basket Return of 5% multiplied by 3 does not exceed the hypothetical Maximum Total Return of 16.60%, the investor receives a payment at maturity of \$1,150 per \$1,000 principal amount note, calculated as follows:

 $1,000 + [1,000 \times (5\% \times 3)] = 1,150$

Example 2: The level of the Basket decreases from a Starting Basket Level of 100 to an Ending Basket Level of 90.

Because the Ending Basket Level of 90 is less than the Starting Basket Level of 100 by not more than the Buffer Amount of 10%, the investor receives a payment at maturity of \$1,000 per \$1,000 principal amount note.

Example 3: The level of the Basket increases from a Starting Basket Level of 100 to an Ending Basket Level of 120.

Because the Ending Basket Level of 120 is greater than the Starting Basket Level of 100 and the Basket Return of 20% multiplied by 3 exceeds the hypothetical Maximum Total Return of 16.60%, the investor receives a payment at maturity of \$1,166 per \$1,000 principal amount note, the maximum payment on the notes.

Example 4: The level of the Basket decreases from a Starting Basket Level of 100 to an Ending Basket Level of 80.

Because the Ending Basket Level of 80 is less than the Starting Basket Level of 100 by more than the Buffer Amount of 10%, the Basket Return is negative and the investor receives a payment at maturity of \$888.89 per \$1,000 principal amount note, calculated as follows:

\$1,000 + [\$1,000 x (-20% + 10%) x 1.1111] = \$888.89

JPMorgan Structured Investments —

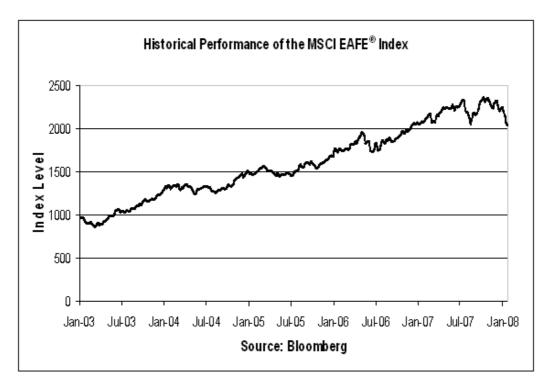
TS-3

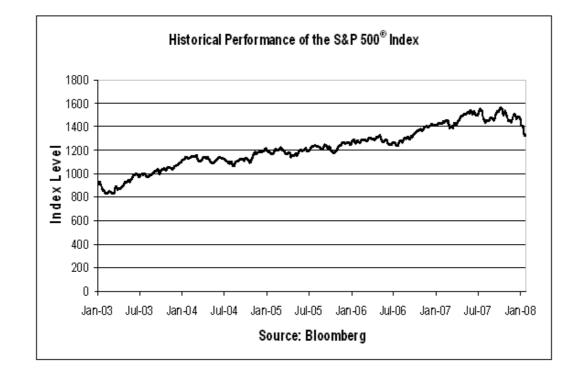
Buffered Return Enhanced Notes Linked to a Weighted Basket Consisting of the MSCI EAFE® Index and the S&P 500® Index

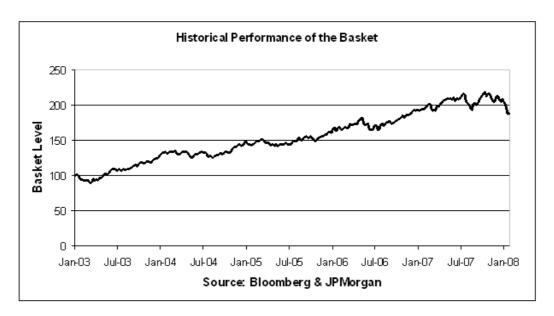
Historical Information

The following graphs show the historical weekly performance of the MSCI EAFE[®] Index and the S&P 500[®] Index from January 3, 2003 through January 25, 2008 and the Basket as a whole from January 3, 2003 through January 25, 2008. The closing level of the MSCI EAFE[®] Index on January 28, 2008 was 2014.24. The closing level of the S&P 500[®] Index on January 28, 2008 was 1353.97.

We obtained the various closing levels of the Basket Indices below from Bloomberg Financial Markets. We make no representation or warranty as to the accuracy or completeness of information obtained from Bloomberg Financial Markets. The historical levels of each Basket Index and of the Basket as a whole should not be taken as an indication of future performance, and no assurance can be given as to the closing level of either Basket Index on the on any of the Initial Averaging Dates or Ending Averaging Dates. We cannot give you assurance that the performance of the Basket Indices will result in the return of any of your initial investment.







JPMorgan Structured Investments —

Buffered Return Enhanced Notes Linked to a Weighted Basket Consisting of the MSCI EAFE® Index and the S&P 500® Index