Term sheet

To prospectus dated November 21, 2008, prospectus supplement dated November 21, 2008 and product supplement no. 39-A-IV dated July 10, 2009

\$

JPMORGAN CHASE & CO.

Structured Investments

JPMorgan Chase & Co.

Buffered Return Enhanced Notes Linked to the Russell 2000 $^{\rm (III)}$ Index due December 30, 2011

General

- The notes are designed for investors who seek a return of two times the appreciation of the Russell 2000[®] Index up to a maximum total return on the notes that will not be less than 24%* or greater than 27%* at maturity. Investors should be willing to forgo interest and dividend payments and, if the Index declines by more than 10%, be willing to lose up to 90% of their principal.
- Senior unsecured obligations of JPMorgan Chase & Co. maturing December 30, 2011[†].
- Minimum denominations of \$1,000 and integral multiples thereof.
- The notes are expected to price on or about December 22, 2009 and are expected to settle on or about December 28, 2009.

Key Terms

Index:	The Russell 2000 [®] Index ("RTY") (the "Index")			
Upside Leverage Factor:	2			
Payment at Maturity:	If the Ending Index Level is greater than the Initial Index Level, at maturity you will receive a cash payment that provides you with a return per \$1,000 principal amount note equal to the Index Return multiplied by two, subject to a Maximum Total Return on the notes which will not be less than 24%* or greater than 27%*. For example, assuming the Maximum Total Return is 24%*, if the Index Return is equal to or greater than 12%, you will receive the Maximum Total Return on the notes of 24%*, which entitles you to a maximum payment at maturity of \$1,240* for every \$1,000 principal amount note that you hold. Accordingly, if the Index Return is positive, your payment at maturity per \$1,000 principal amount note will be calculated as follows, subject to the Maximum Total Return:			
	\$1,000 + [\$1,000 x (Index Return x 2)]			
	*The actual Maximum Total Return will be set on the pricing date and will not be less than 24% or greater than 27%. Accordingly, the actual maximum payment at maturity per \$1,000 principal amount note will not be less than \$1,240 or greater than \$1,270.			
	Your principal is protected against up to a 10% decline of the Index at maturity. If the Ending Index Level is equal to or declines from the Initial Index Level by up to 10%, you will receive the principal amount of your notes at maturity.			
	If the Ending Index Level declines from the Initial Index Level by more than 10%, you will lose 1% of the principal amount of your notes for every 1% that the Index declines beyond 10% and your payment at maturity per \$1,000 principal amount note will be calculated as follows:			
	\$1,000 + [\$1,000 x (Index Return + 10%)]			
	If the Ending Index Level declines from the Initial Index Level by more than 10%, you could lose up to \$900 per \$1,000 principal amount note.			
Buffer Amount:	10%, which results in a minimum payment of \$100 per \$1,000 principal amount note.			
Index Return:	Ending Index Level – Initial Index Level Initial Index Level			
Initial Index Level:	The Index closing level on the pricing date, which is expected to be on or about December 22, 2009.			
Ending Index Level:	The Index closing level on the Observation Date.			
Observation Date:	December 27, 2011 [†]			
Maturity Date:	December 30, 2011 [†]			
CUSIP:	48124ADG9			

[†] Subject to postponement in the event of a market disruption event and as described under "Description of Notes — Payment at Maturity" in the accompanying product supplement no. 39-A-IV.

Investing in the Buffered Return Enhanced Notes involves a number of risks. See "Risk Factors" beginning on page PS-10 of the accompanying product supplement no. 39-A-IV and "Selected Risk Considerations" beginning on page TS-2 of this term sheet.

JPMorgan Chase & Co. has filed a registration statement (including a prospectus) with the Securities and Exchange Commission, or SEC, for the offering to which this term sheet relates. Before you invest, you should read the prospectus in that registration statement and the other documents relating to this offering that JPMorgan Chase & Co. has filed with the SEC for more complete information about JPMorgan Chase & Co. and this offering. You may get these documents without cost by visiting EDGAR on the SEC website at www.sec.gov. Alternatively, JPMorgan Chase & Co., any agent or any dealer participating in this offering will arrange to send you the prospectus, the prospectus supplement, product supplement no. 39-A-IV and this term sheet if you so request by calling toll-free 866-535-9248.

You may revoke your offer to purchase the notes at any time prior to the time at which we accept such offer by notifying the applicable agent. We reserve the right to change the terms of, or reject any offer to purchase, the notes prior to their issuance. In the event of any changes to the terms of the notes, we will notify you and you will be asked to accept such changes in connection with your purchase. You may also choose to reject such changes in which case we may reject your offer to purchase.

Neither the Securities and Exchange Commission nor any state securities commission has approved or disapproved of the notes or passed upon the accuracy or the adequacy of this term sheet or the accompanying prospectus supplement and prospectus. Any representation to the contrary is a criminal offense.

	Price to Public (1)	Fees and Commissions (2)	Proceeds to Us
Per note	\$	\$	\$
Total	\$	\$	\$

(1) The price to the public includes the estimated cost of hedging our obligations under the notes through one or more of our affiliates.

(2) If the notes priced today and assuming a Maximum Total Return of 24%, J.P. Morgan Securities Inc., which we refer to as JPMSI, acting as agent for JPMorgan Chase & Co., would receive a commission of approximately \$42.50 per \$1,000 principal amount note and would use a portion of that commission to allow selling concessions to other dealers of approximately \$20 per \$1,000 principal amount note. The concessions of approximately \$20 include concessions to be allowed to selling dealers and concessions to be allowed to any arranging dealer. This commission includes the projected profits that our affiliates expect to realize, some of which may be allowed to other dealers, for assuming risks inherent in hedging our obligations under the notes. The actual commission received by JPMSI may be more or less than \$42.50 and will depend on market conditions on the pricing date. In no event will the commission received by JPMSI, which includes concessions and other amounts to be allowed to other dealers, exceed \$45 per \$1,000 principal amount note. See "Plan of Distribution" beginning on page PS-174 of the accompanying product supplement no. 39-A-IV.

The agent for this offering, JPMSI, is an affiliate of ours. See "Supplemental Plan of Distribution (Conflicts of Interest)" on the last page of this term sheet.

The notes are not bank deposits and are not insured or guaranteed by the Federal Deposit Insurance Corporation or any other governmental agency, nor are they obligations of, or guaranteed by, a bank.



December 2, 2009

Additional Terms Specific to the Notes

You should read this term sheet together with the prospectus dated November 21, 2008, as supplemented by the prospectus supplement dated November 21, 2008 relating to our Series E medium-term notes of which these notes are a part, and the more detailed information contained in product supplement no. 39-A-IV dated July 10, 2009. This term sheet, together with the documents listed below, contains the terms of the notes and supersedes all other prior or contemporaneous oral statements as well as any other written materials including preliminary or indicative pricing terms, correspondence, trade ideas, structures for implementation, sample structures, fact sheets, brochures or other educational materials of ours. You should carefully consider, among other things, the matters set forth in "Risk Factors" in the accompanying product supplement no. 39-A-IV, as the notes involve risks not associated with conventional debt securities. We urge you to consult your investment, legal, tax, accounting and other advisers before you invest in the notes.

You may access these documents on the SEC website at www.sec.gov as follows (or if such address has changed, by reviewing our filings for the relevant date on the SEC website):

- Product supplement no. 39-A-IV dated July 10, 2009: <u>http://sec.gov/Archives/edgar/data/19617/000089109209002810/e35935-424b2.pdf</u>
- Prospectus supplement dated November 21, 2008: <u>http://www.sec.gov/Archives/edgar/data/19617/000089109208005661/e33600_424b2.pdf</u>
- Prospectus dated November 21, 2008: <u>http://www.sec.gov/Archives/edgar/data/19617/000089109208005658/e33655_424b2.pdf</u>

Our Central Index Key, or CIK, on the SEC website is 19617. As used in this term sheet, the "Company," "we," "us" or "our" refers to JPMorgan Chase & Co.

Selected Purchase Considerations

- APPRECIATION POTENTIAL The notes provide the opportunity to enhance equity returns by multiplying a positive Index Return by two, up to the Maximum Total Return on the notes. The actual Maximum Total Return will be set on the pricing date and will not be less than 24% or greater than 27%. Accordingly, the actual maximum payment at maturity will not be less than \$1,240 or greater than \$1,270 per \$1,000 principal amount note. The notes may be appropriate for investors anticipating moderate appreciation in the Index during the term of the notes and those seeking to enhance returns through leverage within the specified range of performance in exchange for a Maximum Total Return. Because the notes are our senior unsecured obligations, payment of any amount at maturity is subject to our ability to pay our obligations as they become due.
- LIMITED PROTECTION AGAINST LOSS Payment at maturity of the principal amount of the notes is protected against a decline in the Ending Index Level, as compared to the Initial Index Level, of up to 10%. If the Ending Index Level declines by more than 10%, for every 1% decline of the Index beyond 10%, you will lose an amount equal to 1% of the principal amount of your notes. Accordingly, the notes will outperform the Index on the downside by virtue of the 10% buffer and you will receive a payment equal to at least \$100 per \$1,000 principal amount note at maturity.
- DIVERSIFICATION OF THE RUSSELL 2000[®] INDEX The return on the notes is linked to the performance of the Russell 2000[®] Index. The Russell 2000[®] Index consists of the middle 2,000 companies included in the Russell 3000ETM Index and, as a result of the index calculation methodology, consists of the smallest 2,000 companies included in the Russell 3000[®] Index. The Russell 2000[®] Index is designed to track the performance of the small capitalization segment of the U.S. equity market. See "The Russell 2000[®] Index" in the accompanying product supplement no. 39-A-IV.
- CAPITAL GAINS TAX TREATMENT You should review carefully the section entitled "Certain U.S. Federal Income Tax Consequences" in the accompanying product supplement no. 39-A-IV. Based on the opinion of our special tax counsel, Davis Polk & Wardwell LLP, provided in the accompanying product supplement, we believe that it is reasonable to treat, and we intend to treat, the notes as "open transactions" for U.S. federal income tax purposes. Assuming this characterization is respected, the gain or loss on your notes should be treated as longterm capital gain or loss if you hold your notes for more than a year, whether or not you are an initial purchaser of notes at the issue price. However, the Internal Revenue Service (the "IRS") or a court may not respect this characterization or treatment of the notes, in which case the timing and character of any income or loss on the notes could be significantly and adversely affected. In addition, on December 7, 2007, Treasury and the IRS released a notice requesting comments on the U.S. federal income tax treatment of "prepaid forward contracts" and similar instruments, such as the notes. The notice focuses in particular on whether to require holders of these instruments to accrue income over the term of their investment. It also asks for comments on a number of related topics, including the character of income or loss with respect to these instruments; the relevance of factors such as the nature of the underlying property to which the instruments are linked; the degree, if any, to which income (including any mandated accruals) realized by Non-U.S. Holders should be subject to withholding tax; and whether these instruments are or should be subject to the "constructive ownership" regime, which very generally can operate to recharacterize certain long-term capital gain as ordinary income that is subject to an interest charge. While the notice requests comments on appropriate transition rules and effective dates, any Treasury regulations or other guidance promulgated after consideration of these issues could materially and adversely affect the tax consequences of an investment in the notes, possibly with retroactive effect. Both U.S. and Non-U.S. Holders should consult their tax advisers regarding the U.S. federal income tax consequences of an investment in the notes, including possible alternative treatments and the issues presented by this notice. Non-U.S. Holders should also note that they

may be withheld upon at a rate of up to 30% unless they have submitted a properly completed IRS Form W-8BEN or otherwise satisfied the applicable documentation requirements.

Selected Risk Considerations

An investment in the notes involves significant risks. Investing in the notes is not equivalent to investing directly in the Index or in any of the component securities of the Index. These risks are explained in more detail in the "Risk Factors" section of the accompanying product supplement no. 39-A-IV dated July 10, 2009.

- YOUR INVESTMENT IN THE NOTES MAY RESULT IN A LOSS The notes do not guarantee any return of principal in excess of \$100 per \$1,000 principal amount note. The return on the notes at maturity is linked to the performance of the Index and will depend on whether, and the extent to which, the Index Return is positive or negative. Your investment will be exposed to any decline in the Ending Index Level, as compared to the Initial Index Level, beyond the 10% buffer. Accordingly, you could lose up to \$900 for each \$1,000 principal amount note that you invest in.
- YOUR MAXIMUM GAIN ON THE NOTES IS LIMITED TO THE MAXIMUM TOTAL RETURN If the Ending Index Level is greater than the Initial Index Level, for each \$1,000 principal amount note, you will receive at maturity \$1,000 plus an additional amount that will not exceed a predetermined percentage of the principal amount, regardless of the appreciation in the Index, which may be significant. We refer to this percentage as the Maximum Total Return, which will be set on the pricing date and will not be less than 24% or greater than 27%.
- CREDIT RISK OF JPMORGAN CHASE & CO. The notes are subject to the credit risk of JPMorgan Chase & Co. and our credit ratings and credit spreads may adversely affect the market value of the notes. Payment on the notes is dependent on JPMorgan Chase & Co.'s ability to pay the amount due on the notes at maturity, and therefore your payment on the notes is subject to our credit risk and to changes in the market's view of our creditworthiness. Any decline in our credit ratings or increase in the credit spreads charged by the market for taking our credit risk is likely to adversely affect the value of the notes.
- CERTAIN BUILT-IN COSTS ARE LIKELY TO ADVERSELY AFFECT THE VALUE OF THE NOTES PRIOR TO MATURITY While the payment at maturity described in this term sheet is based on the full principal amount of your notes, the original issue price of the notes includes the agent's commission and the estimated cost of hedging our obligations under the notes through one or more of our affiliates. As a result, and as a general matter, the price, if any, at which JPMSI will be willing to purchase notes from you in secondary market transactions, if at all, will likely be lower than the original issue price, and any sale prior to the maturity date could result in a substantial loss to you. This secondary market price will also be affected by a number of factors aside from the agent's commission and hedging costs, including those set forth under "Many Economic and Market Factors Will Impact the Value of the Notes" below.
- The notes are not designed to be short-term trading instruments. Accordingly, you should be able and willing to hold your notes to maturity.
 NO INTEREST OR DIVIDEND PAYMENTS OR VOTING RIGHTS As a holder of the notes, you will not receive interest payments, and you will not have voting rights or rights to receive cash dividends or other distributions or other rights that holders of securities composing the Index would have.
- AN INVESTMENT IN THE NOTES IS SUBJECT TO RISKS ASSOCIATED WITH SMALL CAPITALIZATION STOCKS The stocks that constitute the Index are issued by companies with relatively small market capitalization. The stock prices of smaller companies may be more volatile than stock prices of large capitalization companies. Small capitalization companies may be less able to withstand adverse economic, market, trade and competitive conditions relative to larger companies. Small capitalization companies are less likely to pay dividends on their stocks, and the presence of a dividend payment could be a factor that limits downward stock price pressure under adverse market conditions.
- LACK OF LIQUIDITY The notes will not be listed on any securities exchange. JPMSI intends to offer to purchase the notes in the secondary market but is not required to do so. Even if there is a secondary market, it may not provide enough liquidity to allow you to trade or sell the notes easily. Because other dealers are not likely to make a secondary market for the notes, the price at which you may be able to trade your notes is likely to depend on the price, if any, at which JPMSI is willing to buy the notes.
- **POTENTIAL CONFLICTS** We and our affiliates play a variety of roles in connection with the issuance of the notes, including acting as calculation agent and hedging our obligations under the notes. In performing these duties, the economic interests of the calculation agent and other affiliates of ours are potentially adverse to your interests as an investor in the notes.
- MANY ECONOMIC AND MARKET FACTORS WILL IMPACT THE VALUE OF THE NOTES In addition to the level of the Index on any day, the value of the notes will be affected by a number of economic and market factors that may either offset or magnify each other, including:
 - the expected volatility of the Index;
 - the time to maturity of the notes;
 - the dividend rate on the equity securities underlying the Index;
 - interest and yield rates in the market generally;
 - a variety of economic, financial, political, regulatory or judicial events; and
 - our creditworthiness, including actual or anticipated downgrades in our credit ratings.

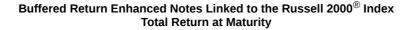
JPMorgan Structured Investments — Buffered Return Enhanced Notes Linked to the Russell 2000[®] Index

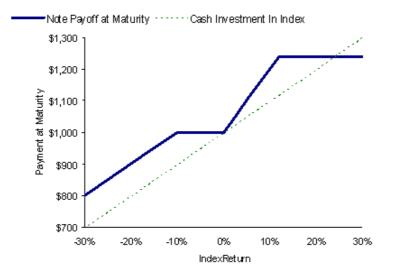
What Is the Total Return on the Notes at Maturity Assuming a Range of Performance for the Index?

The following table, graph and examples illustrate the hypothetical total return at maturity on the notes. The Ending Index Level used to calculate the Index Return is not subject to any tracking error. The "total return" as used in this term sheet is the number, expressed as a percentage, that results from comparing the payment at maturity per \$1,000 principal amount note to \$1,000. The hypothetical total returns set forth below assume an Initial Index Level of 600 and a Maximum Total Return of 24%. **The actual Maximum Total Return will be set on the pricing date and will not be less than 24% or greater than 27%.** The hypothetical total returns set forth below are for illustrative purposes only and may not be the actual total returns applicable to a purchaser of the notes. The numbers appearing in the following table, graph and in the examples on the following page have been rounded for ease of analysis.

Ending Index Level	IndexReturn	Total Return
1080.00	80.000%	24.00%
1020.00	70.000%	24.00%
960.00	60.000%	24.00%
900.00	50.000%	24.00%
840.00	40.000%	24.00%
780.00	30.000%	24.00%
720.00	20.000%	24.00%
690.00	15.000%	24.00%
672.00	12.000%	24.00%
660.00	10.000%	20.00%
63 0.00	5.000%	10.00%
615.00	2.500%	5.00%
606.00	1.000%	2.00%
600.00	0.000%	0.00%
570.00	-5.000%	0.00%
540.00	-10.000%	0.00%
510.00	15.000%	-5.00%
480.00	-20.000%	10.00%
420.00	30.000%	-20.00%
360.00	-40.000%	-30.00%
300.00	-50.000%	-40.00%
240.00	-60.000%	-50.00%
180.00	70.000%	-60.00%
120.00	-80.000%	-70.00%
60.00	-90.000%	-80.00%
0.00	100.000%	-90.00%

The following graph demonstrates the hypothetical total return on the notes at maturity for a sub-set of the Index Returns detailed in the table above (-30% to 30%). Your investment may result in a loss of up to 90% of your principal at maturity.





JPMorgan Structured Investments -

Buffered Return Enhanced Notes Linked to the Russell 2000[®] Index

Hypothetical Examples of Amounts Payable at Maturity

The following examples illustrate how the total returns set forth in the table on the previous page are calculated.

Example 1: The level of the Index increases from the Initial Index Level of 600 to an Ending Index Level of 630. Because the Ending Index Level of 630 is greater than the Initial Index Level of 600 and the Index Return of 5% multiplied by 2 does not exceed the hypothetical Maximum Total Return of 24%, the investor receives a payment at maturity of \$1,100 per \$1,000 principal amount note, calculated as follows:

 $1,000 + [1,000 \times (5\% \times 2)] = 1,100$

Example 2: The level of the Index decreases from the Initial Index Level of 600 to an Ending Index Level of 540. Although the Index Return is negative, because the Ending Index Level of 540 is less than the Initial Index Level of 600 by not more than the Buffer Amount of 10%, the investor receives a payment at maturity of \$1,000 per \$1,000 principal amount note.

Example 3: The level of the Index increases from the Initial Index Level of 600 to an Ending Index Level of 720. Because the Ending Index Level of 720 is greater than the Initial Index Level of 600 and the Index Return of 20% multiplied by 2 exceeds the hypothetical Maximum Total Return of 24%, the investor receives a payment at maturity of \$1,240 per \$1,000 principal amount note, the maximum payment on the notes.

Example 4: The level of the Index decreases from the Initial Index Level of 600 to an Ending Index Level of 420. Because the Index Return is negative and the Ending Index Level of 420 is less than the Initial Index Level of 600 by more than the Buffer Amount of 10%, the investor receives a payment at maturity of \$800 per \$1,000 principal amount note, calculated as follows:

\$1,000 + [\$1,000 x (-30% + 10%)] = \$800

Example 5: The level of the Index decreases from the Initial Index Level of 600 to an Ending Index Level of 0. Because the Index Return is negative and the Ending Index Level of 0 is less than the Initial Index Level of 600 by more than the Buffer Amount of 10%, the investor receives a payment at maturity of \$100 per \$1,000 principal amount note, which reflects the principal protection provided by the Buffer Amount of 10%, calculated as follows:

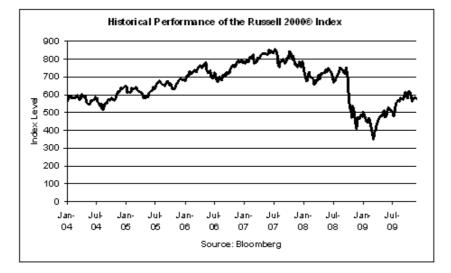
\$1,000 + [\$1,000 x (-100% + 10%)] = \$100

JPMorgan Structured Investments — Buffered Return Enhanced Notes Linked to the Russell 2000[®] Index

Historical Information

The following graph sets forth the historical performance of the Russell 2000[®] Index based on the weekly Index closing level from January 2, 2004 through November 27, 2009. The Index closing level on December 1, 2009 was 589.20. We obtained the Index closing levels below from Bloomberg Financial Markets. We make no representation or warranty as to the accuracy or completeness of the information obtained from Bloomberg Financial Markets.

The historical levels of the Index should not be taken as an indication of future performance, and no assurance can be given as to the Index closing level on the pricing date or on the Observation Date. We cannot give you assurance that the performance of the Index will result in the return of any of your initial investment in excess of \$100 per \$1,000 principal amount note.



Supplemental Plan of Distribution (Conflicts of Interest)

We own, directly or indirectly, all of the outstanding equity securities of JPMSI, the agent for this offering. The net proceeds received from the sale of notes will be used, in part, by JPMSI or one of its affiliates in connection with hedging our obligations under the notes. In accordance with NASD Rule 2720, JPMSI may not make sales in this offering to any of its discretionary accounts without the prior written approval of the customer.

JPMorgan Structured Investments — Buffered Return Enhanced Notes Linked to the Russell 2000[®] Index